## **SCHOLT**energy





# Energy Label 2019

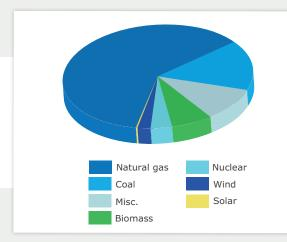
The Energy Label provides insight into the origin of the electricity which Scholt Energy supplied in the Netherlands in 2019. On the basis of this information, you can see how our total supply per product has been broken down in accordance with conventional and renewable energy sources. If you have Guarantee Green or Guarantee Wind, look in the column of

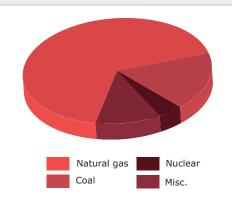
the same name for the origin of your electricity. If you do not purchase Green Electricity, look at the column 'Standard'. Conventional Energy Sources are natural gas, coal, nuclear energy and other non-renewable sources.

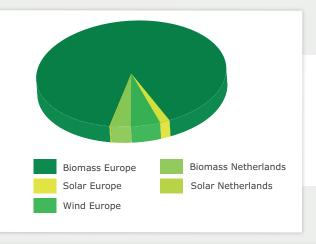
For the production of Green Electricity, Scholt Energy deploys wind power, solar energy and biomass. In this Energy Label, you also see the consequences for the environment of the various methods of electricity generation.

This is expressed in the CO2 emissions and the quantity of nuclear waste that has come into being during the production of the electricity.

This Energy Label is based solely on the electricity supplied by us. The Green Electricity of our producers which was not directly delivered to our customers has not been included in this Energy Label. For more information about this Energy Label 2019, you can always contact us.







#### Total electricity

<b>Energy Sources</b>	
Natural gas	61,3%
Coal	15,8%
Nuclear energy	3,7%
Miscellaneous	10,1%
Biomass	6,8%
Wind	2,2%
Solar	0,2%
Total	100,0%

Nuclear waste (g/kWh): 0,000110

Environmental consequences\*

CO2-emissions (g/kWh): 453,6

### Conventional Energy Sources

<b>Energy Sources</b>	Standard	Guarantee Green	Guarantee Wind
Natural gas	67,4%	0,0%	0,0%
Coal	17,4%	0,0%	0,0%
Nuclear energy	4,1%	0,0%	0,0%
Miscellaneous	11,1%	0,0%	0,0%
Total	100,0%	0,0%	0,0%

Environmental consequences\* CO2-emissions (g/kWh): 499,3

Nuclear waste (g/kWh): 0,000122

#### Renewable Energy Sources

Energy Sources	Standard	Guarantee Green	Guarantee Wind
Wind (Netherlands)	0,0%	0,0%	100,0%
Solar (Netherlands)	0,0%	0,1%	0,0%
Biomass (Netherlands)	0,0%	3,3%	0,0%
Wind (Europe)	0,0%	5,0%	0,0%
Solar (Europe)	0,0%	1,8%	0,0%
Biomass (Europe)	0,0%	89,8%	0,0%
Total	0,0%	100,0%	100,0%

Environmental consequences\*
CO2-emissions (g/kWh): 0,0

Nuclear waste (g/kWh): 0,000000

<sup>\*</sup> Environmental consequences: The production of electricity has consequences for the environment. Hereby, we show the quantity of CO2 emissions per kWh and the quantity of nuclear waste produced per kWh. Biomass is regarded as CO2 neutral, because the CO2 that is released during the burning was extracted from the atmosphere shortly beforehand.